

The Intel[®] Reader

Care Innovations Assistive Technologies Kris Killough Southeast Marketing Development Manager




The Intel[®] Reader



© Intel-GE Care Innovations LLC. All rights reserved. *All other third-party trademarks referenced herein belong to their respective owners.



Example Users



Freedom... Flexibility... Independence... Productivity

© Intel-GE Care Innovations LLC. All rights reserved. *All other third-party trademarks referenced herein belong to their respective owners. care innovations"

an Intel · GE company

Assistive Technology in Education

Basic Requirements

- PL-94-142, ADA, IDEA, FAPE, NCLB, etc...
- Every child deserves a free and appropriate public education
- Educated in the least restrictive environment
- Ability to learn, the ability to work, and the ability for self-care

Institution Goals

- Appropriate IEPs for student achievement
- Keep students in general education classroom
- Reduce material prep time required by teachers
- Reduce AT training cost/time for teachers, students, parents
- Reduce AT equipment and maintenance complexity and costs



How the Intel Reader Helps in Education

Institution

- Meets the IEP AT needs of students with a learning disability or visual impairment
- Goes with student, eliminates duplicate units in multiple settings
- Little training needed for teachers and parents
- Reduces teacher material prep time
- Less expensive than many other accommodations

Student

- Self-empowered
- Convert text to speech as needed
- Use in class, library, work, home
- Participate real-time in class with peers
- Minimal fine motor skills needed to operate
- Easy to learn in as little as 15 min

5

Student focus is on "reading to learn" rather than struggling to read



Hand-held Capture




Mobile to use when and where you need

© Intel-GE Care Innovations LLC. All rights reserved. *All other third-party trademarks referenced herein belong to their respective owners.



Playback



Words are highlighted as they are read aloud. Use buttons to navigate the audio book, change the words per minute and other settings, or see the original photo of the document.

© Intel-GE Care Innovations LLC. All rights reserved. *All other third-party trademarks referenced herein belong to their respective owners.



Example Uses


Users can create their own accessible audio books

Multi-modal reading

Reduce material prep time

Export Intel Reader created files to other AT devices

Import and playback other content



© Intel-GE Care Innovations LLC. All rights reserved. *All other third-party trademarks referenced herein belong to their respective owners.



Export Intel Reader Files



an Intel · GE company

© Intel-GE Care Innovations LLC. All rights reserved. *All other third-party trademarks referenced herein belong to their respective owners.


Import Files



© Intel-GE Care Innovations LLC. All rights reserved. *All other third-party trademarks referenced herein belong to their respective owners.



Bulk Capture



The Intel Portable Capture Station makes it easy to capture multiple pages

© Intel-GE Care Innovations LLC. All rights reserved. *All other third-party trademarks referenced herein belong to their respective owners.



Box Contents

Intel Reader box:

- Reader
- Battery
- USB cable
- Earphones
- Carrying case
- Quick Start Guide
- User Manual
- Warranty
- Audio CD
 - Braille label: "Reader Audio Guide"
 - WAV and audio book of User Manual and the Quick Start Guide
- Power cord and power adapter
 - Braille label: "Intel Reader"
- Practice Page
 - Braille label: "Practice Page"



Intel Portable Capture Station box:

- Capture Station
- Quick Start Guide
- User Manual
- Warranty
- Audio CD
 - Braille label: "Capture Station Audio Guide"
- Power cord and power adapter
 - Braille label: "Intel Reader"





Comparison to eReaders

General	Intel Reader	Typical eReaders
Use	Captures and reads aloud most everyday printed materials	Displays books purchased from an online store
Captures printed text	Yes	No
Read text aloud	Yes	Some
Camera	5 Megapixel	None
Content		
Read books	Yes	Yes
Read bills, menus, receipts	Yes	Some
Available content	Captures most any printed text	Limited to Content Marketplace
Accessibility		
Spoken menus	Yes	No
Audible tones for all navigation	Yes	No



Demonstration:

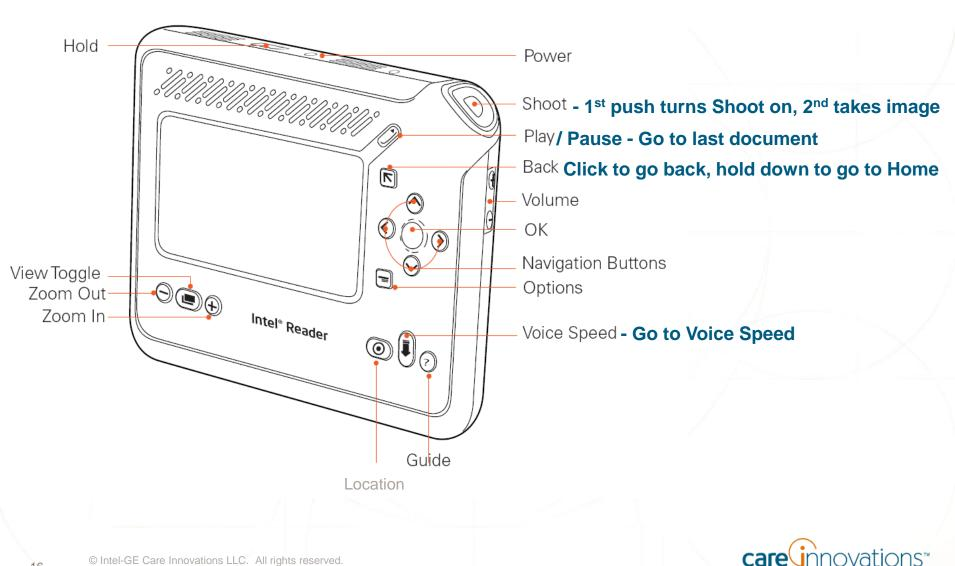
The Intel® Reader



Legal Disclaimer

The Intel Reader should not be relied on as the sole means of reading when a reading inconsistency or misreading of written text might put a person at risk for personal injury or economic harm. The Intel Reader is not intended for reading primarily mathematical, scientific or financial data.

Intel Reader Controls



an Intel · GE company

© Intel-GE Care Innovations LLC. All rights reserved. *All other third-party trademarks referenced herein belong to their respective owners.

Capture Practice Page Point, Shoot, and...

- 1. Put page sideways on the desk in front of you
- 2. Press the **Shoot Button**, the Reader will announce "Shoot Mode"
- 3. Hold the Intel Reader above the page
- 4. Press the **Shoot Button** again, the device announces "Focusing"
- 5. The Intel Reader makes a clicking sound similar to the sound a camera makes when you take a picture
- 6. Turn page upside down and shoot another picture
- 7. Turn page sideways and shoot another





Shoot

Button



Play Practice Page ... Listen

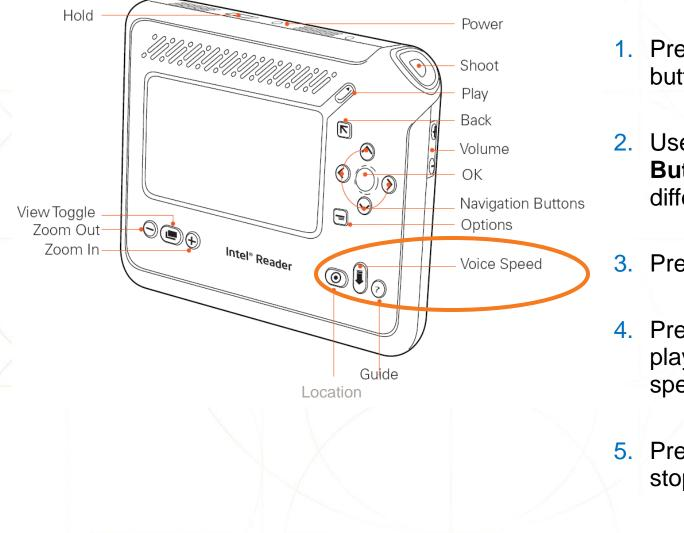
Press the Play/Pause button to listen to text
Press the Play/Pause button to stop playback



© Intel-GE Care Innovations LLC. All rights reserved. *All other third-party trademarks referenced herein belong to their respective owners.



Change the Voice Speed



1. Press Voice Speed button

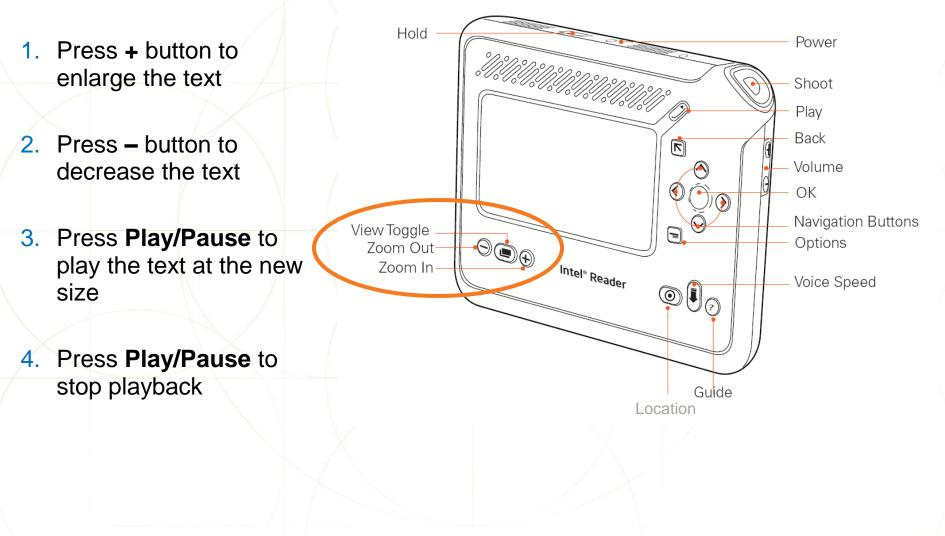
2. Use the Navigation Buttons to select a different speed

3. Press OK

- 4. Press **Play/Pause** to play the text at the new speed
- 5. Press **Play/Pause** to stop playback



Change the Text Size

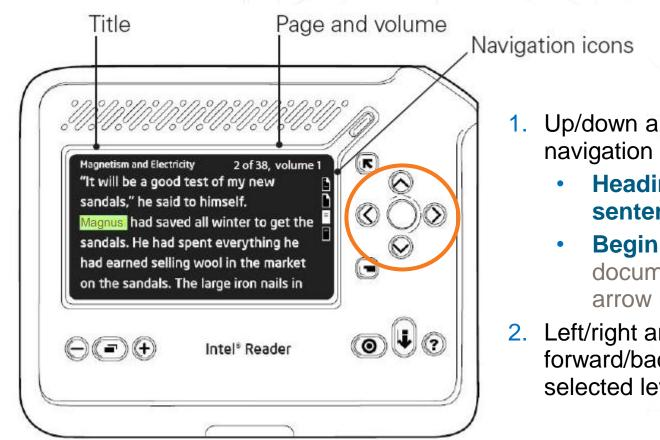


© Intel-GE Care Innovations LLC. All rights reserved. *All other third-party trademarks referenced herein belong to their respective owners.

20

care innovations"

Play Mode Navigation

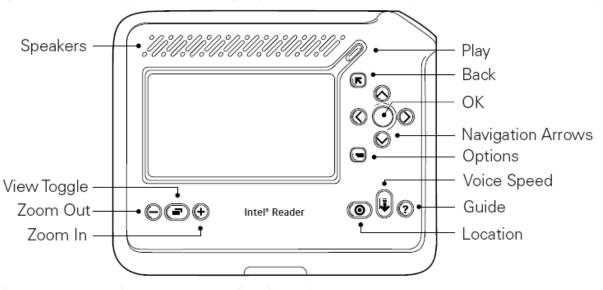


- 1. Up/down arrows select navigation level
 - Heading, Page, sentence, or word.
 - **Beginning/end of** document (hold down the arrow button)
- 2. Left/right arrows navigate forward/backward by the selected level



Other Features Include...

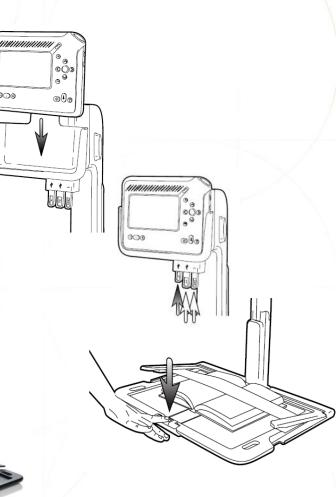
- 1. Pause playback and hold down OK button to spell word
- 2. View Toggle button toggles between text view and image view
- 3. Options button will allow you to do such things as:
 - Add pages to the end of a document file
 - Save file as an MP3 audio file
 - Add file to a Category
 - Rename file
 - Delete file
 - Look at file information
 - Go to Location Menu





Intel Portable Capture Station

- 1. Put slanted part of handle away from you
- 2. Open case, lay flat, raise arm, swivel cradle
- 3. Put Intel Reader in cradle
- 4. Insert mini-USB plug
- 5. Lay book under hold-down strip
- 6. Align book to upper left corner
- 7. Capture area is 12.5" x 18"
- 8. Press the Blue Button on the front edge of the tray to turn on Shoot mode
- 9. Shoot at least 4 images
- 10. Press Play/Pause button





will I want to achieve

my full potential

Intel[®] Reader Point... Shoot... Listen

care innovations"

© Intel-GE Care Innovations LLC. All rights reserved. *All other third-party trademarks referenced herein belong to their respective owners.

Thank You

